## **Nutritional recommendations for**

# **PEPPER**

## in open-field, tunnels and greenhouse

Botanical name: Capsicum annuum L.
Synonyms: Capsicum, bell-pepper, paprika, piment, pimiento, pepperoni, gemusepaprika.

#### **Contents:**

1	Gen	eral growing conditions	. 2
	1.1	Growing methods	<u>)</u>
	1.2	Soil types	2
	1.3	Specific sensitivities	<u>)</u>
	1.4	Desirable temperatures	3
	1.5	Irrigation 3	}
	1.6	Crop uses	3
	1.7	Growth stages	}
2	Nuti	itional requirements	. 4
	2.1	Main functions of plant nutrients4	ļ
	2.2	Nutrients uptake curves 5	5
	2.3	N-P-K functions in pepper	
	2.4	Nutritional disorders in peppers	7
	2.5	Leaf analysis standards	l
	2.6	Plant nutrients requirements	<u>)</u>
3	Fert	lization recommendations	13
	3.1	Soil-grown pepper13	}
		3.1.1 Haifa NutriNet™ web software for Nutrigation™ programs13	3
		a. Base-dressing13	}
		b. Nutrigation™14	ļ
		3.1.2 Poly-Feed® water-soluble NPK fertilizers	,
		3.1.3 Multicote® Agri controlled release fertilizers	7
		3.1.4 Foliar nutrition	}
	3.2	Soilless-grown pepper	)
		3.2.1 Straight fertilizers	)
		3.2.2 Poly-Feed® water-soluble NPKs24	
		I: HAIFA Specialty Fertilizers	
		II: Conversion tables	
App	endix	III: Recommendations from Mexico (in Spanish)	37

## 1. Growing conditions

### 1.1 Growing method

Open-field, greenhouse or tunnels

## 1.2 Soil type

Better results will be obtained by growing in light soil such as sandy loam or loams, well drained, rich in organic matter. The preferable pH of the soil should be between 6.5 and 7.5.

## 1.3 Specific sensitivities

#### Sensitivity to soil-borne diseases

Peppers are prone to oil-borne diseases caused by fungi, viruses or bacteria. Therefore it is recommended to avoid growing peppers on plots that used for other sensitive crops (tomatoes, eggplants, Irish potatoes, sweet potatoes, cotton, soybeans and others) on recent years. A regime of 3-year rotation between small grains and pepper is recommended.

#### Sensitivity to salinity

Under saline conditions, sodium cations compete with the potassium cations for the uptake sites in the roots, and chloride competes for the uptake of nitrate-nitrogen and will reduce yield. This will result in a potassium deficiency in the pepper plants, leading to a low fruit number per plant. Corrective measures under such conditions must include the following steps:

- Abundant application of potassium, as this specific cation can successfully compete with the sodium, and considerably reduce its uptake and negative effects.
- Abundant application of nitrate, as this specific anion can successfully compete with chloride, and markedly reduce its uptake and adverse effects.
- Also, calcium may help to suppress the uptake of sodium. When sufficient calcium is available, the roots prefer uptake of potassium to sodium, and sodium uptake will be suppressed.

Zinc nutrition in plants seems to play a major role in the resistance to salt in pepper and other crops. Adequate zinc (Zn) nutritional status improves salt stress tolerance, possibly, by affecting the structural integrity and controlling the permeability of root cell membranes. Adequate Zn nutrition reduces excessive uptake of sodium (Na<sup>+</sup>) by roots in saline conditions.

The methods of implementing these measures are discussed in chapter 2.

#### Sensitivity to calcium deficiency

Peppers are highly sensitive to calcium deficiency, which is manifested in the Blossom-end rot (BER) symptom on the fruits. Salinity conditions severely enhance BER intensity. But manganese (Mn) was recently found to serve as antioxidant in pepper fruit hence the addition of manganese to peppers grown under salinity may alleviate BER symptoms in the fruits. Special care must be taken to avoid growing conditions, which enhance BER phenomenon. Please read more about it in chapter 2.

## 1.4 Desirable temperatures

**Table 1.** Optimal temperatures for pepper plants by growth stage.

Custostana	Temperature (°C)						
Growth stage	Minimum	Maximum	Optimal				
Germination	13	40	20-25				
Vegetative growth	15	32	20-25 (day) 16-18 (night)				
Flowering and fruiting	18	35	26-28 (day) 18-20 (night)				

## 1.5 Irrigation

Greenhouse grown peppers enjoy a longer growing season. They consume, therefore, a larger amount of water than open-field grown peppers during their respective growing season.

Water stress affects pepper growth by reducing the number of leaves and the leaf area, resulting in less transpiration and photosynthesis. Root density is reduced by  $\sim 20$  % under water stress conditions, compared to sufficiently irrigated plants.

Excessive irrigation will cause water-logging, root death due to anaerobic soil conditions, delayed flowering and fruit disorders.

The root system consists of a deep taproot with laterally spread branches about 50 cm long, and adventitious roots. Therefore a drip system equipped with a Nutrigation $^{\text{TM}}$  (fertigation) device is advisable.

## 1.6 Crop uses

Pepper is used as a fresh vegetable, pickled vegetable, fresh chili spice and dried paprika powder.

## 1.7 Growth stages

Growth stages of plants consist of four general periods, having unique nutritional needs of the plant, consequently requiring different fertilization regimes:

- Vegetative growth from planting or seeding to first flowering.
- From flowering to fruit set
- Fruit ripening to first harvest
- · From first to last harvest

The duration of each stage may vary according to growing method, variety characteristics and climatic conditions.

**Table 2:** An example of various growth stages durations:

Location: Central Israel

Variety: *Maor* 

Growing method: Greenhouse Number of days to flowering: 35-40 Number of days to 1<sup>st</sup> harvest: 70

Growth stage	Stage duration (days)	Plant age (days)
Planting	1	1
Vegetative	24	25
Flowering	10	35
Fruit set	10	45
1 <sup>st</sup> Harvest	25	70
Harvest to Last Harvest	170	240

## 2. Nutritional requirements

## 2.1 Main functions of plant nutrients

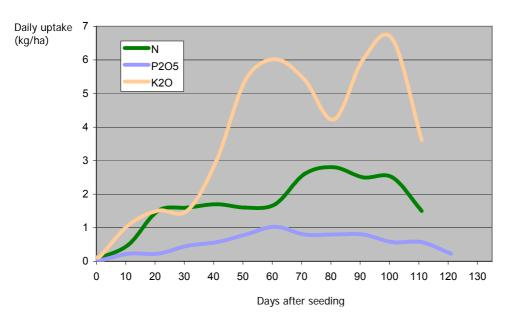
**<u>Table 3:</u>** Summary of main functions of plant nutrients:

Nutrient	Functions
Nitrogen (N)	Synthesis of proteins (growth and yield).
Phosphorus (P)	Cellular division and formation of energetic structures.
Potassium (K)	Transport of sugars, stomata control, cofactor of many enzymes, reduces
	susceptibility to plant diseases and a-biotic stresses, counteracts salinity
Calcium (Ca)	A major building block in cell walls, and reduces susceptibility to diseases.
Sulphur (S)	Synthesis of essential amino acids cystin and methionine.
Magnesium (Mg)	Central part of chlorophyll molecule.
Iron (Fe)	Chlorophyll synthesis.
Manganese (Mn)	Necessary in the photosynthesis process.
Boron (B)	Formation of cell wall. Germination and elongation of pollen tube.
	Participates in the metabolism and transport of sugars.
Zinc (Zn)	Auxins synthesis.
Copper (Cu)	Influences in the metabolism of nitrogen and carbohydrates.
Molybdenum (Mo)	Component of nitrate-reductase and nitrogenase enzymes.

## 2.2 Nutrient uptake curves

**Figure 1:** Nutrient requirements curves (kg/ha/day) in pepper cv *Maor*. Seeding: July 14<sup>th</sup>; Soil type: Sand; Plant Density: 100,000 plants/ha

Expected yield: 75 T/ha



As can be seen in figure 1, the greatest absorption of nutrients occurs in the first 60 days of growth, and another peak takes place after the first fruit removal. Therefore, the plant requires high nitrogen application early in the growing season with supplemental applications after the fruit initiation stage. Improved nitrogen use efficiency and greater yields are achieved when the nitrogen is applied under polyethylene mulches and with 12 weekly N applications in a drip irrigation system (Nutrigation<sup>TM</sup>). At least 50-90% of the total nitrogen should be applied in nitrate ( $NO_3^{-1}$ ) form.

## 2.3 N-P-K functions in pepper

**Nitrogen (N)** contributes to the vegetative growth of the pepper plant. It is important that the plant, when reaching the flowering stage, will be well developed vegetatively; or it will have a low yielding potential. Pepper plants were found to positively respond (by increasing number of flowers and fruits) to higher nitrogen concentrations than the usual norms for other crops.

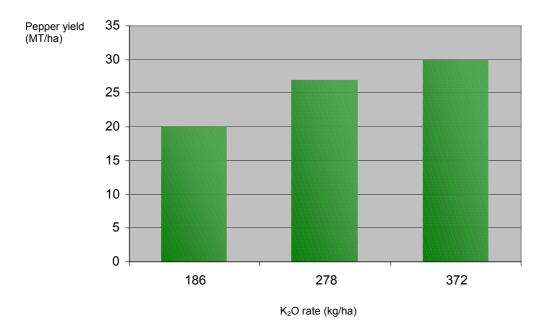
**Phosphorus (P)** is essential for the normal development of the roots and reproductive organs (flowers, fruit, seeds). Highly available phosphorous is needed for the establishment of the transplant. Phosphorus shortage in the soil will result in development of too small and short branches, many undeveloped buds and less fruit in general. Adequate phosphorus enhances early fruit ripening.

**Potassium (K)** - adequate levels enhance the accumulation of carbohydrates and the resistance to low temperatures and diseases. See figure 2.

Potassium deficiency slows down the growth rate of pepper plants. Potassium deficiency symptoms are: brown spots at the edges of the leaves and fruits, and sometimes there is curling and drying of the leaves. Severe potassium deficiency will retard the transportation of sugars within the plant, leading to starch accumulation in the lower leaves.



Figure 2: Effects of potassium (K) on pepper yield, under constant N rate of 224 kg/ha



<u>Table 4</u>: Example of optional growing methods and the required rates of macro- and secondary plant nutrients

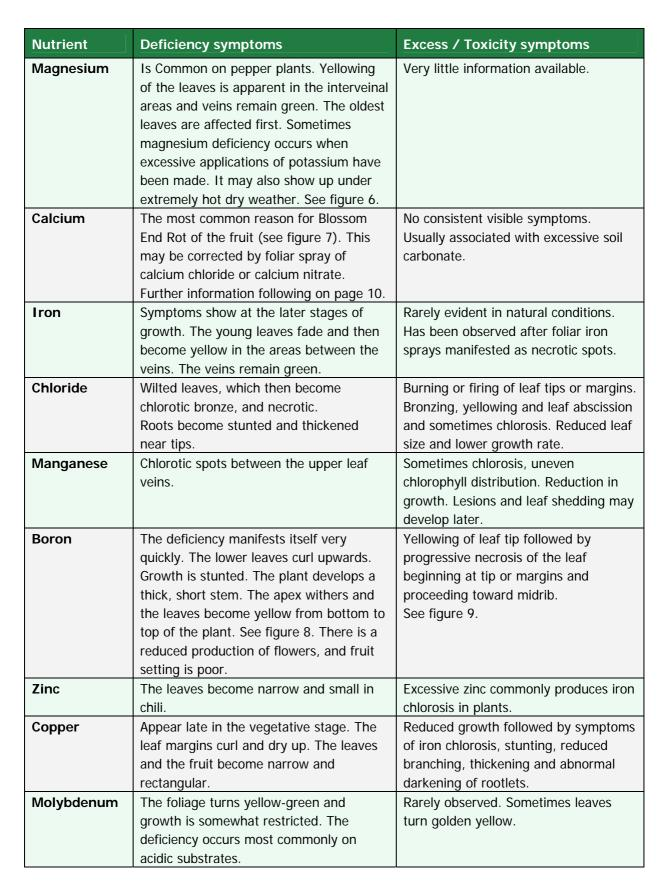
	Greenhouse	Open Field
Expected yield (T/ha)	75 - 200	11 - 140
Plant density (plants/ha)	50,000 - 100,000	30,000 - 50,000
	utrients Uptake (kg/ha	
N	390 - 920	116 - 705
$P_2O_5$	200 - 330	132 - 276
K <sub>2</sub> O	640 - 1530	174 - 1155
CaO	100 - 210	38 - 174
MgO	60 - 150	22 - 115
S	40 - 50	35 - 40

## 2.4 Nutritional disorders in pepper

<u>Table 5</u>: Visual symptoms exhibited by pepper plants under nutritional disorders

Nutrient	Deficiency symptoms	Excess / Toxicity symptoms
Nitrogen	Plant development gradually slows down. Gradual drying, beginning at leaf margins, of the area between the lower leaf veins. The petioles bend and hang downwards, parallel to the stem. The plant develops few flowers and fruit setting is poor. The fruit receptacle is thin, and the ovary is small. Sometimes there is no fruit development on the plant at all, and on those plants that bear fruits, the fruit is deformed. See figure 3.	Plants are usually dark green in color, have abundant foliage, but usually with a restricted root system. Flowering and seed production can be retarded.
Phosphorus	The plants display limited growth. The leaves are hard and brittle to the touch. Flower formation is defective. Few flowers develop, and in those that do develop, only one in every four or five develops a fruit. The fruit is underdeveloped, with a thin receptacle, and very few seeds. The root system is undeveloped. See figure 4.	No typical primary symptoms. Copper and zinc deficiencies may occur due to excessive phosphorus.
Potassium	Yellow chlorosis spots appear between leaf veins, firstly in the lower leaves. The veins and the areas adjacent to these spots do not change their color. Later, the chlorotic spots become lighter. (This can be seen mainly in the upper parts of the plant). There is little fruit setting, and not much fruit, which is smaller than usual. See figure 5.	Usually not excessively absorbed by plants. Excessive potassium may lead to magnesium, manganese, zinc or iron deficiencies.
Sulfur	Causes leaves to become yellowish.	Reduction in growth and leaf size. Leaf symptoms often absent or poorly defined. Sometimes interveinal yellowing or leaf burning.







# Teaspoon-Feeding<sup>™</sup> by HAIFA

Figure 3: Nitrogen (N) deficiency



Figure 4: Phosphorus (P) deficiency





Figure 5: Potassium (K) deficiency



Figure 6: Magnesium (Mg) deficiency.



Figure 7: Calcium (Ca) deficiency as blossom-end rot (BER) of the fruit





#### Blossom end rot (BER)

BER occurs mainly during hot weather conditions. Fruits are affected in their early stages of development (10-15 days after fruit set); the cause is related to the rate of calcium supply to the fruit, which is lower than the rate of the fruit growth. This results in the collapse of certain tissues in the fruit, demonstrated as BER. Factors that favor BER are directly related to limited calcium uptake and transport to the fruit, like high salinity, high temperatures and high growing intensity and water shortage.

### Pepper spots

Black spot or stip is shown in the fruit as grey/black spots, which develop under the skin in the fruit wall about the time the fruit attains a diameter of 8 centimeters or more. As the fruits ripen, the spots slightly enlarge and turn green or yellow. Stip is a calcium disorder, caused by excessive N-NH<sub>4</sub> and K rates. Susceptibility greatly varies by variety.





Figure 9: Boron excess





## 2.5 Leaf analysis standards

<u>Table 6:</u> Macro and secondary plant nutrients contents in pepper plant leaves

	Deficient	Normal	High					
	% of dry matter							
N	2-2.5	3-4	4-5					
Р	0.25	0.3-0.4	0.4-0.6					
K	2	3.5-4.5	4.5-5.5					
Ca	1	1.5-2	5-6					
Mg	0.25	0.25-0.4	0.4-0.6					
Na		0.1						

<u>Table 7:</u> Micro plant nutrients contents in pepper plant leaves:

	Deficient	Normal	High							
		ppm of dry matter								
Fe	50-100	200-300	300-500							
Mn	25	80-120	140-200							
Zn	25-40	40-50	60-200							
Cu		15-20	24-40							
В		40-60	60-100							
Мо		0.4	0.6							

## 2.6 Plant Nutrient Requirements

<u>Table 8:</u> Nutritional requirements of pepper in greenhouse

Expected yield	Removal by yield (kg/ha)					Uptake by whole plant (kg/ha)				
(Ton/ha)	N	P <sub>2</sub> O <sub>5</sub>	K <sub>2</sub> O	CaO	MgO	N	P <sub>2</sub> O <sub>5</sub>	K <sub>2</sub> O	CaO	MgO
25	50	15	87	12	7	140	35	201	107	32
50	100	30	175	25	15	221	57	330	153	49
75	150	45	262	37	22	303	79	457	198	64
100	200	60	350	50	30	384	101	585	244	81
125	250	75	437	62	37	466	123	712	290	97
150	300	90	525	75	45	547	145	841	336	114
175	350	105	612	87	52	629	167	968	381	129
200	400	120	700	100	60	710	189	1096	427	146

Table 9: Nutritional requirements of pepper in open field

Expected yield	Removal by yield (kg/ha)					Uptake by whole plant (kg/ha)				g/ha)
(Ton/ha)	N	P <sub>2</sub> O <sub>5</sub>	K <sub>2</sub> O	CaO	MgO	N	P <sub>2</sub> O <sub>5</sub>	K <sub>2</sub> O	CaO	MgO
20	40	12	70	10	6	121	30	173	95	28
40	80	24	140	20	12	191	49	282	137	43
60	120	36	210	30	18	261	67	390	179	57
80	160	48	280	40	24	331	86	499	221	72
100	200	60	350	50	30	402	105	608	263	86
120	240	72	420	60	36	472	124	716	305	100
140	280	84	490	70	42	542	142	825	347	115

## 3. Fertilization recommendations

The recommendations appearing in this document should be regarded as a general guide only. The exact fertilization program should be determined according to the specific crop needs, soil and water conditions, and the grower's experience. For detailed recommendations, consult a local Haifa representative.

Disclaimer: Any use of the information given here is made at the reader's sole risk. Haifa Chemicals Ltd. provides no warranty whatsoever for "Error Free" data, nor does it warrants the results that may be obtained from use of the provided data, or as to the accuracy, reliability or content of any information provided here.

In no event will Haifa Chemicals Ltd. or its employees be liable for any damage or punitive damages arising out of the use of or inability to use the data included.

## 3.1 Soil-grown pepper

### **3.1.1 Haifa NutriNet™** web software for Nutigation™ programs

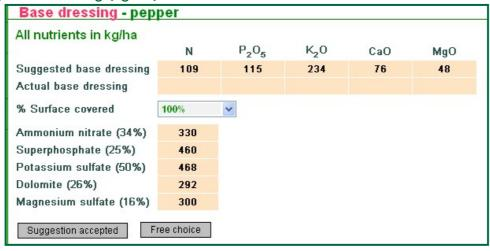
Haifa fertilization recommendations are available online and can be accessed through Haifa's website, <a href="https://www.haifachem.com">www.haifachem.com</a>. Click on Haifa **Know-how** heading, or directly at:

<u>http://www.haifa-nutrinet.com</u> and you will enter into **NutriNet™**, a unique expert software program, that will assist you working out the recommended fertilizer rates at different growth stages according to the expected yield under your growing conditions.

The following is an example of recommendations, determined by NutriNet, with the assumption to split the scheduled fertilization into:

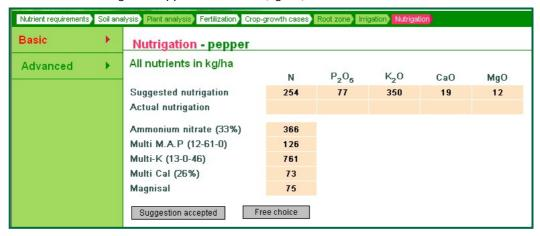
- a) Base-dressing (pre-plant) fertilizers, followed by:
- b) Nutrigation (fertigation) at different growth stages, on sandy-loam soil, when the expected yield is 65 ton/ha:

#### a) Base-dressing (kg/ha):



### b) Nutrigation

Total amount of fertigation-applied fertilizers (kg/ha)



**<u>Table 10:</u>** The total contribution of plant nutrients from each fertilizer as calculated by NutriNet™:

Fertilizer	kg/ha	N	P <sub>2</sub> O <sub>5</sub>	K <sub>2</sub> O	CaO	MgO
Ammonium nitrate 34-0-0	365.8	120.7				
Multi-MAP 12-61-0	126.2	15.5	77			
Multi-K 13-0-46	760.9	98.9		350		
Calcium nitrate (26% CaO)	73.1	11			19	
Magnesium sulfate (16% MgO)	75					12
Total	1401	254	77	350	19	12

<u>Table 11:</u> Recommended nutrient rates per ha per day and per growth stage as calculated by NutriNet™:

Phase	Days from sowing	kg/ha/day					kg/ha/day kg/ha/phase					
	/ planting	N	P <sub>2</sub> O <sub>5</sub>	K <sub>2</sub> O	CaO	MgO	N	P <sub>2</sub> O <sub>5</sub>	K <sub>2</sub> O	CaO	MgO	
Planting	1	0	0	1	0	0	0	0	1	0	0	
Vegetative	2-25	0.42	0.13	0.58	0.04	0	10	3	14	1	0	
Flowering	26-35	0.4	0.1	0.6	0	0	4	1	6	0	0	
Fruit set	36-45	0.4	0.1	0.6	0	0	4	1	6	0	0	
1 <sup>st</sup> harvest	46-70	0.84	0.24	1.16	0.08	0.04	21	6	29	2	1	
Harvest	71-120	0.84	0.26	1.16	0.06	0.04	42	13	58	3	2	
Harvest	121-170	1.7	0.52	2.34	0.12	0.08	85	26	117	6	4	
Last harvest	171-240	1.27	0.39	1.76	0.1	0.06	89	27	123	7	4	
Total 255 77 354 19 11									11			





<u>Table 12:</u> Recommended fertilizers rates per growth stage

Phase	Days from	kg/ha/phase					
	sowing / planting	Ammonium nitrate 34-0-0	Multi-MAP™* 12-61-0	Multi-K <sup>®</sup> * 13-0-46	Mullti-Cal <sup>®*</sup> (26% CaO)	Magnesium sulfate (16% MgO)	
Planting	1	0	0	2	0	0	
Vegetative	2-25	29	5	30	4	0	
Flowering	26-35	12	2	13	0	0	
Fruit set	36-45	12	2	13	0	0	
1 <sup>st</sup> harvest	46-70	62	10	63	8	6	
Harvest	71-120	124	21	126	12	13	
Harvest	121-170	250	43	254	23	25	
Last harvest	171-240	262	44	267	27	25	
	Total	366	126	761	73	75	



$$\begin{split} & \text{Multi-K}^{\circledast} &= \text{Potassium nitrate} \\ & \text{Multi-MAP}^{\text{\tiny{TM}}} &= \text{Mono-ammonium phosphate} \\ & \text{Multi-Cal}^{\circledast} &= \text{Calcium nitrate} \end{split}$$





**Example:** Growing practice of peppers in Israel

Duration of the growth season:

- In the southern part of the country (dry and hot climate) growth season of pepper in net houses starts on August and ends by the end of April. The season is rather long because of the scarcity of precipitates (ca 70 mm per year).
- The summer growth term starts on April and lasts till the end of December.
- In greenhouses and plastic tunnels the growth season is between August and April.
- In open field the season starts on April and ends on June.

Table 13: NK ratio

The N:K ratio is 1-1.5 to 1-2

	Kg / ha /Ton pepper yield
N	20-30
P <sub>2</sub> O <sub>5</sub> *	27.5
K <sub>2</sub> O*	48-60

<sup>\*</sup> Conversion factors:  $P = P_2O_5 \times 0.44$ ;  $K = K_2O \times 0.83$ 

Standard pepper plant density in Israel is 30,000 – 35,000 plants/ ha.

Average yield of open-field grown pepper in Israel is 55 – 70 T/ha.

Average yield of net house grown pepper in Israel is 90 – 110 T/ha.

<u>Table 14:</u> Open field Pepper fertilization program (Planting on the 1-15 of April):

#### A. Plant nutrients

	Stage	Stage kg/ha/day			kg/ha/phase			
Growth phase	duration (days)	N	P <sub>2</sub> O <sub>5</sub>	K <sub>2</sub> O	N	P <sub>2</sub> O <sub>5</sub>	K <sub>2</sub> O	
First 2 weeks	14	1-1.5	1-1.5	1-1.5	14-21	14-21	14-21	
Vegetative Growth	14	2-2.5	1	3.0-4.0	28-35	14	42-56	
Flowering - fruit set	40	3.0-4.0	1	4.5-5	120-160	40	180-200	
Fruit set - harvest	75	2 - 2.5	1	3.0-4.0	150-185	75	225-300	
Total	145				300-400	140-150	460-580	

#### B. Actual fertilizers

	Stage		kg/ha/day			kg/ha/phase			
Growth phase	duration (days)	A.N.*	Multi-K <sup>®</sup> *	Multi- MAP*	A.N.*	Multi-K®*	Multi- MAP*		
First 2 weeks	14	0.5-1	2.5-4	3.5-5.5	7-14	35-55	50-75		
Vegetative growth	14	0.5-1.5	8-14.5	3.5	7-21	110-200	19		
Flowering - fruit set	40	3-5.5	12-13	3.5	120-220	480-520	140		
Fruit set - harvest	75	0.5-1.5	8-14.5	3.5	37-110	600-1100	263		
Total	145				170-365	1225-1875	470-495		

<sup>\*</sup> A.N. = ammonium nitrate

Multi-K® = Potassium nitrate

Multi-MAP = Mono-ammonium phosphate



## 3.1.2 Poly-Feed® water-soluble NPK fertilizers

Table 15: fertilization recommendations for bell pepper in tunnels. Expected yield: 50 ton/ha

Growth stage	Days	Poly-Feed <sup>®</sup> formula	kg/ha/day	Total kg/ha
Initial establishment	7	15-30-15	8	56
Vegetative to fruit set	20	19-19-19	13	260
Fruit set to 1st harvest	20	18-9-27	13	260
Harvest	100	18-9-27	13	1300

Table 16: fertilization recommendations for bell pepper in greenhouse. Expected yield: 120 ton/ha

Growth stage	Days	Poly-Feed® formula	kg/ha/day	Total kg/ha
Initial establishment	10	15-30-15	8	80
Vegetative to fruit set	25	19-19-19	13	325
Fruit set to 1 <sup>st</sup> harvest	20	18-9-27	15	600
Harvest	170	18-9-27	13	2210



## 3.1.3 Multicote® Agri Controlled Release Fertilizer

An  $N:P_2O:K_2O$  ratio of 2:1:3 is recommended, as pre-plant application. This application will take care of the nutritional requirement of the plot for the entire growth season.

Multicote<sup>®</sup> Agri granules should be incorporated into the soil, 10cm deep and 10cm away from the planting row.

Consult a local Haifa representative for detailed explanations and instructions.

Table 17: Multicote® Agri application recommendations bell pepper in greenhouse

kg/ha	Analysis	Longevity
2,500 - 3,500	17-9-27	8 months







To correct plant nutrient deficiency at the critical stage, spray with the suitable Haifa water-soluble fertilizer at a safe concentration. The safe spray concentration may vary, depending on climatic conditions. In order to determine the safe spray concentration, one should spray it on a few plants and check for any phytotoxicity symptoms after 3-5 days.

**<u>Table 18:</u>** Haifa water-soluble fertilizers for foliar application:

Fertilizer	Curing Treatment	Recommended concentration
Haifa-Bonus™	Potassium deficiency	1 % - 2 %
Multi-MAP™	Phosphorous deficiency	0.5 % - 1 %
Multi-MKP™	Phosphate and potassium deficiency	0.5 % - 1 %
Magnisal <sup>®</sup>	Magnesium deficiency	0.5 % - 0.75 %
Poly-Feed®	N-P-K and micronutrients deficiency	0.75 % - 1.5 %



Table 19: Example of foliar feeding program (complement to Nutrigation), Mexico

Growth stage	Product	Spray conc. (%)	Application rate (kg/ha)
Transplanting	Poly-Feed® 12-43-12+ME	0.5-1	1-2
Vegetative	Poly-Feed® 19-19-19+ME	1-2	3-4
	Magnisal®	0.5	1-2
	Multi-Micro® Comb	0.1	0.5
Fruit setting	Poly-Feed® 10-10-43+ME	1-2	3-4

Time intervals between sprayings: 15 days



## 3.2 Soilless-grown pepper

### 3.2.1 straight fertilizers

There are different growth media with different physical and chemical characteristics. The following are general fertilization recommendations for all soilless growth media.

<u>Fertilizer stock solution</u>: Once dissolved, not all fertilizers are inter-compatible with each other. Therefore, they have to be split into two fertilizer tanks: A and B, according to their compatibility. Fertilizers containing phosphorus (P) or sulfur (S) should be dissolved in Tank A only, while fertilizers containing calcium (Ca) or magnesium (Mg) should be dissolved in Tank B.

#### The concentration of the fertilizers stock solution depends on:

- 1. The ambient temperature (higher ambient temperature enables higher concentration)
- 2. The injection rate how many liters of the fertilizer solution will be injected into each cubic meter (1000 liters) of the irrigated water

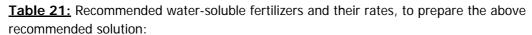
Dividing the injection capacity by one cubic meter should be the concentration of the fertilizer solution. If, for example, the injector will deliver 5 L into each cubic meter of the irrigated water (1000 L / 5 L = 200), the amount of fertilizer dissolved in the tank should be multiplied by 200.

#### Example I - Holland

The following example was prepared to fit *Dutch* conditions (low transpiration and low water EC). Considerable and proportional reduction in the concentration of the macronutrients should be practiced at lower water quality prevailing in other conditions.

Table 20: Nutrition database for sweet pepper in Holland, grown on rockwool

Parameter	Nutrient solution (ppm)
EC (mS/cm)	2.2
N- NH <sub>4</sub>	17.3
N- NO <sub>3</sub>	216.9
Р	39
H <sub>2</sub> PO <sub>4</sub>	121.3
K	254.2
Ca	190.5
Mg	36.5
S, total	55.5
SO <sub>4</sub>	168.2



Contilizara	g/m³	Plant nutrients – g/m³ solution						
Fertilizers	g/m	NO <sub>3</sub>	NH <sub>4</sub>	Р*	K*	Ca*	Mg*	S*
Multi-K <sup>®</sup>	500	65			190			
K <sub>2</sub> SO <sub>4</sub>	150				63			22.5
Multi-Cal <sup>®</sup>	1000	155				190		
Magnisal <sup>®</sup>	120	13.2					10.8	
MgSO <sub>4</sub>	260						26	33.8
Multi-MAP™	140		16.8	37.8				
Total		233.2	16.8	37.8	253	190	36.8	56.3

### Example II - Florida, USA

<u>Table 22:</u> Hydroponic fertilizer solution concentration for growing peppers in a shade house on a composted pine bark medium

NI. state and	Nutrient Concentration (ppm = mg/L)					
Nutrient	Transplant to first flower	After first flower				
N	100	130				
Р	50	50				
K	120	200				
Ca	100	150				
Mg	40	50				
S	50	60				

<u>Table 23:</u> Recommended water-soluble fertilizers and their rates to prepare a fertilizer solution from transplant to first flower and a fertilizer solution after first flower.

#### A. From transplant to first flower

Contilizana	g/m³	Plant nutrients – g/m³ solution						
Fertilizers	g/m	NO <sub>3</sub>	NH <sub>4</sub>	P*	K*	Ca*	Mg*	S*
Multi-K <sup>®</sup>	150	19.5			57			
Multi-Cal <sup>®</sup>	530	82.15				100.7		
MgSO <sub>4</sub>	400						40	52
Multi-MKP™	220			49.94	61.6			
Total		101.65	0	49.94	118.6	100.7	40	52

<sup>\*</sup> conversion factors: P x 2.29 =  $P_2O_5$  ; K x 1.20 =  $K_2O$  ; Ca x 1.40 = CaO ; Mg x 1.66 = MgO ; S x 3.00 =  $SO_4$ 



#### B. After first flower

Fautilinana	g/m³	Plant nutrients – g/m³ solution						
Fertilizers	g/m <sup>*</sup>	NO <sub>3</sub>	NH <sub>4</sub>	P*	K*	Ca*	Mg*	<b>S</b> *
Multi-K <sup>®</sup>	360	46.8			136.8			
Multi-Cal®	680	105.4				129.2		
MgSO <sub>4</sub>	470						47	61.1
Multi-MKP™	220			49.94	61.6			
Total		152.2	0	49.94	198.4	129.2	47	61.1

## **Example III – general USDA recommendations:**

<u>Table 24:</u> total nutritional requirements

Nutriont	Nutrient Concentration (ppm = mg/L)						
Nutrient	Transplant to first flower	After first flower					
N	70	160					
Р	50	50					
K	119	200					
Ca	110	190					
Mg	40	48					
S	55	65					

<u>Table 25:</u> Recommended water-soluble fertilizers and their rates to prepare a fertilizer solution

### A. From transplant to first flower

Contilizono	g/m³	Plant nutrients – g/m³ solution						
Fertilizers	g/m	NO <sub>3</sub>	NH <sub>4</sub>	P*	K*	Ca*	Mg*	S*
Multi-K <sup>®</sup>	80	10.4			30.4			
K <sub>2</sub> SO <sub>4</sub>	60				25.2			9
Multi-Cal®	580	89.9				110.2		
MgSO <sub>4</sub>	400						40	52
Multi-MKP™	220			49.94	61.6			
Total	-	100.3	0	49.94	117.2	110.2	40	61



Contilizano	g/m³	Plant nutrients – g/m³ solution						
Fertilizers	g/m	NO <sub>3</sub>	NH <sub>4</sub>	Р*	K*	Ca*	tion Mg*	S*
Multi-K <sup>®</sup>	140	18.2			53.2			
K <sub>2</sub> SO <sub>4</sub>	200				84			30
Multi-Cal <sup>®</sup>	1000	155				190		
MgSO <sub>4</sub>	480						48	62.4
Multi-MKP™	220			49.94	61.6			
Total	-	173.2	0	49.94	198.8	190	48	92.4

<sup>\*</sup> conversion factors: P x 2.29 =  $P_2O_5$ ; K x 1.20 =  $K_2O$ ; Ca x 1.40 = CaO ; Mg x 1.66 = MgO ; S x 3.00 =  $SO_4$ 

### Example IV - Israel

Recommendations are for macro nutrients (N, P & K) by growth stages.

<u>Table 26:</u> Recommendations for nutrient concentrations in irrigation (drip) water for soilless grown

peppers in Israel.

Growth Stage	Period	(g/m³)			
Growth Stage	Period	N	P*	K*	
Establishment –3 <sup>rd</sup> flower	Early Fall	50 - 60	15 - 20	75 - 80	
Fruit development and growth	Fall	80 - 100	25 - 30	100 - 120	
Harvesting	Winter	150 - 180	30 - 35	200 - 230	
Harvesting	Early Spring	140 - 150	30 - 35	160 - 190	
Harvesting	Spring-Summer	120 - 130	25 - 30	150 - 160	

**Important**: EC of irrigation water should be lower than 2.0 mS/cm

<u>Table 27:</u> Required amount of fertilizers to supply the above-recommended nutrients, by growth stages

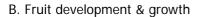
A. Establishment to 3<sup>rd</sup> flower

Fortilizoro	g/m³	Plant nutrients – g/m³ solution					
Fertilizers	g/m	NO <sub>3</sub>	NH <sub>4</sub>	P*	76 - 79.8		
Ammonium nitrate	50 - 70	8.5 - 11.9	8.5 - 11.9				
Multi-K <sup>®</sup>	Multi-K <sup>®</sup> 200 - 210				76 - 79.8		
Multi-MAP™	60 - 80		7.2 - 9.6	16.2-21.6			
Sub-total N		50 - 70	8.5 - 11.9				
Total		50.2	- 60.7	16.2 - 21.6	76 - 79.8		

<sup>\*</sup> conversion factors: P x 2.29 =  $P_2O_5$  ; K x 1.20 =  $K_2O$  ; Ca x 1.40 = CaO ; Mg x 1.66 = MgO ; S x 3.00 =  $SO_4$ 







Cortilizara	a /m³	Plant nutrients – g/m³ solution				
Fertilizers	g/m³	NO <sub>3</sub>	NH <sub>4</sub>	P*	K*	
Ammonium nitrate	10 - 130	17 – 22.1	17 – 22.1			
Multi-K <sup>®</sup>	260 - 320	33.8 – 41.6			98.8 – 121.6	
Multi-MAP™	90 - 110		10.8 – 13.2	24.3 – 29.7		
Sub-total N		50 - 70	8.5 - 11.9			
Total		78.6	- 99	24.3	98.8 – 121.6	

## C. Harvesting - winter

Fertilizers	g/m³	F	ion		
i ei tilizei s	9/111	NO <sub>3</sub>	NH₄	P*	K*
Ammonium nitrate	200 - 250	34 - 42.5	34 - 42.5		
Multi-K <sup>®</sup> 530 - 610		68.9 - 79.3			201.4 - 231.8
Multi-MAP	110 - 130		13.2 - 15.6	29.7-35.1	
Sub-total N		102.9-121.8	47.2 - 58.1		
Total		150.1	- 179.9	29.7 - 35.1	201.4 - 231.8

## D. Harvesting – early spring

Fertilizers	g/m³	Plant nutrients – g/m³ solution				
rei tilizei s	g/m	NO <sub>3</sub>	NH₄	P*	K*	
Ammonium nitrate	210 - 200	35.7 - 34	35.7 - 34			
Multi-K <sup>®</sup>	42 - 500	54.6 - 65			159.6 - 190	
Multi-MAP™	110 - 130		13.2 – 15.6	29.7 – 35.1		
Sub-total N		90.3 - 99	48.9 – 49.6			
Total		139.2 -	- 148.6	29.7	159.6	

## E. Harvesting - spring - summer

Fertilizers	g/m³	F	ion		
rei tilizei S	9/111	NO <sub>3</sub>	NH₄	P*	152 – 159.6
Ammonium nitrate	160 - 210	27.2 – 35.7	27.2 – 35.7		
Multi-K <sup>®</sup>	Multi-K <sup>®</sup> 400 - 420				152 – 159.6
Multi-MAP™	100 - 110		12 – 13.2	27 – 29.7	
Sub-total N		79.2 – 90.3	39.2 – 48.9		
Total		118.4 -	- 139.2	27 – 29.7	152 – 159.6

<sup>\*</sup> conversion factors: P x 2.29 =  $P_2O_5$  ; K x 1.20 =  $K_2O$  ; Ca x 1.40 = CaO ; Mg x 1.66 = MgO ; S x 3.00 =  $SO_4$ 





<u>Table 28:</u> Recommended composition of nutritional solution for soilless-grown peppers

A. In moderate or cold climate with low sun radiation and soft water (North and North-East Europe, North France, UK, Japan, Korea)

Conce	ntration i	n irrigatio	on water	Recommended	Conc.	
N	Р	К	Ca	Mg	Poly-Feed <sup>®</sup> formula	(kg/m³)
190	45	285	130	40	14-10-34+ME	1.0

Some acid and Multi-Cal<sup>®</sup> calcium nitrate should be added to adjust the pH and to complete calcium requirements.

B. In hot climate with high sun radiation and hard water (Middle East, Mediterranean countries)

Conce	ntration i	n irrigati	on water	(ppm)	Recommended	Conc.
N	P	K	Ca	Mg	Poly-Feed® formula	(kg/m³)
170	40	215	100	35	11-12-33	0.8

Some acid and Multi-Cal<sup>®</sup> calcium nitrate should be added to adjust the pH and to complete calcium requirements.



## **Appendix I: Haifa Specialty Fertilizers**

## Teaspoon-Feeding™

### **Innovative Technology for Optimal Plant Nutrition and Maximum Yields**

Modern agriculture is continuously striving for maximum yields at minimum production costs — while eliminating environmental impact.

Teaspoon-Feeding<sup>™</sup> is a revolutionary concept of fertilization that provides plants with balanced nutrition throughout the growth season. Nutrients are provided in measured portions, that exactly or match plant requirements. Teaspoon-Feeding<sup>™</sup> is designed to address plants' changing needs during each stage of the growth cycle, ensuring optimal plant development and maximum, high quality yields. HAIFA fertilizers for Teaspoon-Feeding<sup>™</sup> combined with innovative application techniques of Nutrigation, Controlled-Release Nutrition and Foliar Feeding enable precision-controlled composition, quantity, and timing of the nutrient supply that is tailored to the crop and the specific growing conditions.

HAIFA is a pioneering company in the development and marketing of innovative fertilization products and techniques that meet the demands of modern agricultural practice, while taking strictest environmental concerns into consideration.

## **Nutrigation™** (Fertigation)

Application of top-quality water-soluble fertilizers through the irrigation system is the optimal method for providing balanced plant nutrition throughout the growth season. A balanced Nutrigation<sup>TM</sup> regime ensures that essential nutrients are placed precisely at the site of intensive root activity and are available in exactly the right quantity - when plants need them.

HAIFA offers a wide range of water-soluble fertilizers for Nutrigation™. All products contain only pure plant nutrients and are free of sodium and chloride.

Multi-K<sup>®</sup> Comprehensive range of plain and enriched potassium nitrate products

Poly-Feed<sup>®</sup> Soluble NPK fertilizers enriched with secondary and micro-nutrients

Multi-MAP™Mono-ammonium phosphateMulti-MKP™Mono-potassium phosphate

Multi-Cal<sup>®</sup> Calcium nitrate

Magnisal<sup>®</sup> Our original magnesium nitrate fertilizer

Multi-Micro<sup>®</sup> Chelated micronutrients

**VitaPhos-K™** Precipitation-proof poly-phosphate for soilless Nutrigation™

Multi-ProteK™ Systemic PK fertilizer

Multi-Pepton™ Amino-acid nutritional supplement

Use Haifa NutriNet<sup>™</sup> and Haifast<sup>™</sup> software to create your optimal Nutrigation<sup>™</sup> regime. See details on HAIFA website.



## **Foliar Feeding**

Foliar Teaspoon-Feeding™ is a fast, highly effective method of providing nutrients when used as a supplement to administering fertilizers through the soil. It is an ideal feeding method under certain growth conditions in which absorption of nutrients from the soil is inefficient, or for use on short–term crops. Precision-timed foliar sprays are also a fast-acting and effective method for treating nutrient deficiencies.

Foliar application of the correct nutrients in relatively low concentrations at critical stages in crop development contributes significantly to higher yields and improved quality.

HAIFA offers a selection of fertilizers for foliar application:

**Haifa-Bonus™** High-K foliar formulas enriched with special adjuvants for better absorption and prolonged action

**Poly-Feed**® **Foliar** NPK formulas enriched with micronutrients specially designed to enhance the crop performance during specific growth stages

**Poly-Amin™** Growth promoting foliar amino-acid preparation

Magnisal®, Multi-MAP™, Multi-MKP™, Multi-Cal® and Multi-Micro® are also suitable for foliar application.

HAIFA's innovative Teaspoon-Feeding™ fertilizer products and modern application methods provide the ideal solution for the nutritional needs of any crop under all growth conditions.

### **Controlled Release Nutrition**

Multicote<sup>®</sup> innovative fertilizers for Teaspoon-Feeding<sup>™</sup> release plant nutrients gradually and steadily according to plants' needs throughout the growing season.

HAIFA's Multicote polymer-coated fertilizers slowly release plant nutrients into the soil solution at a pre-determined rate. Moisture in the soil is absorbed by the fertilizer granules - dissolving the nutrients inside and releasing them into the root zone.

The release rate is determined by the soil temperature, which is also a major factor affecting plant growth rate. Soil type, humidity, PH, and microbial activity do not affect the release rate.

A single application of Multicote fertilizers is sufficient to provide balanced nutrition for the duration of the growing season – significantly saving labor and costs.

Multicote fertilizers ensure maximal uptake by the root system - leaving no excess fertilizer to contaminate the soil or groundwater.

HAIFA offers a selection of smart controlled-release fertilizers to suit all crops and growing conditions: **Multicote**® for nurseries and ornamentals; NPK formulae with release longevities of 4, 6, 8, 12 and 16 months

Multicote® Agri / Multigro® for agriculture and horticulture CoteN™ controlled-release urea for arable crops

Multicote® Turf / Multigreen® for turf



#### Potassium nitrate products

Multi- $K^{\otimes}$ , Haifa's potassium nitrate, is a unique source of potassium in by its nutritional value, fertilization efficiency and application considerations, and environmental impact.

Multi-K $^{\otimes}$  contains 100% plant macronutrients – potassium (K) and nitratenitrogen (N-NO<sub>3</sub>). It is free of chloride, sodium and any other plant-detrimental elements.

Plants absorb the potassium and the nitrate from Multi- $K^{\otimes}$  rapidly, in a balanced manner. This improves the movement of both ions in the plant, enhancing its performance.



### **Crystalline Multi-K products**

**Crystalline Multi-K**® products are fast dissolving and easily integrated in the soil solution. The crystalline form is ideally suited for Nutrigation™ (fertigation) and foliar application.

**Nutrigation™** with Multi-K® improves the uptake of potassium and nitrate by the plant roots, and minimizes leaching of nutrients below the root zone. Millions of cultivated acres worldwide have shown the superiority of Multi-K® for Nutrigation™ of high added-value protected crops such as tomatoes, cucumbers, bell-pepper, roses, chrysanthemum, etc. Multi-K® products can be mixed with phosphate, magnesium and calcium fertilizers to prepare nutrient solutions with no risk of clogging of the irrigation system.

**Foliar feeding** of fruit crops with Multi-K<sup>®</sup> products results in higher yields and better yield quality. Multi-K<sup>®</sup> retains atmospheric water when sprayed on leaves, thereby extending the absorption period by the leaves. It is free of harmful elements and highly compatible with other plant nutrients and agrochemicals. Combining Multi-K with other agents results in remarkable savings in labor, time and machinery.

\*for high-K foliar nutrition, Bonus-npK® is recommended

	Multi-K Classic	13-0-46	Pure potassium nitrate
Special grades			
	Multi-K GG	13.5-0-46.2	Greenhouse-grade potassium nitrate
	Multi-K pHast	13.5-0-46.2	Low-pH potassium nitrate
	Multi-K Top	13.8-0-46.5	Hydroponics-grade potassium nitrate



### **Enriched products**

Lillicited product			
Multi-npK	13-5-42	Potassium nitrate enriched with phosphorus	
	13-3-43		
	13-2-44		
Multi-K Mg	12-0-43+2MgO	Potassium nitrate enriched with Magnesium	
	11-0-40+4MgO		
	12-2-43+1MgO		
	12-2-42+2MgO+0.5Mn		
	12-0-42+2MgO+0.2B		
Multi-K Zn	11-0-40+4Zn	Potassium nitrate enriched with Zinc	
	12-0-43+2Zn		
Multi-K S	12-0-46+4.5 SO <sub>3</sub>	Potassium nitrate enriched with Sulfate	
Multi-K B	12-0-44+0.5 B	Potassium Nitrate enriched with Boron	
Multi-K ME	12-0-43+Mg+ME	Potassium nitrate enriched with magnesium	
		and micronutrients	

## Multi-K® prills

For direct soil application (side-dressing)

Multi-K Prills	13-0-46	Potassium nitrate prills		
Multi-npK Prills	13-3-43	Potassium nitrate enriched with Phosphorus		
	13-2-44			
Multi-K Mg Prills	12-0-42+2MgO	Potassium nitrate enriched Magnesium		
	11-0-39+4MgO			

## Poly-Feed®

## Water-soluble NPK fertilizers

Poly-Feed is a range of fully water-soluble NPK fertilizers, designed to provide complete plant nutrition throughout the growth season. The wide choice of formulae and compositions meets the needs of vegetable crops, fruits and flowers at all types of cropping systems.

## The benefits of Poly-Feed® products:

- Fully water soluble, safe for use with all irrigation and spraying systems
- Consists of pure plant nutrients exclusively
- Free of chloride, sodium, and other detrimental elements
- Made of high quality ingredients
- Enriched with high levels of micronutrients
- Good handling and storage properties, due to the Granular Matrix Technology



## Poly-Feed® GG (Greenhouse Grade)

## Soluble NPK fertilizers for Nutrigation™ and foliar feeding of greenhouse-grown crops

Poly-Feed<sup>®</sup> GG products are suitable for use with water of varied quality. All the formulae are enriched with high concentrations of micronutrients. Special formulae for soilless culture are based on ammonium nitrate and have  $K_2O/N$  ratio and nitrate/ammonium ratio adapted to the conditions prevailing in soilless media.

Poly-Feed® GG products are easily identified by the red color of both the bag and the crystals.

## Poly-Feed<sup>®</sup> Drip

## Soluble NPK fertilizers for in Nutrigation™ (fertigation) of fruit-trees vegetables, and all types of crops grown in open field

Poly-Feed<sup>®</sup> Drip formulae are enriched with magnesium and micronutrients. The Granular Matrix Technology (GMT) grants Poly-Feed<sup>®</sup> Drip products with improved handling and storage properties. Poly-Feed<sup>®</sup> Drip products are easily identified by the light-blue color of both the bag and the crystals.

## Poly-Feed® Foliar

### NPK fertilizers for foliar feeding of open-field crops, protected crops and fruit-trees

Poly-Feed<sup>®</sup> Foliar nourishes crops with their exact needs during critical growth phases, for maximal yields and top quality.

Poly-Feed<sup>®</sup> Foliar formulae are based on low-biuret urea and contain remarkably high concentrations of micronutrients in the form of EDTA chelates. The Granular Matrix Technology (GMT) grants Poly-Feed<sup>®</sup> Foliar products with improved handling and storage properties. Poly-Feed<sup>®</sup> Foliar products are easily identified by the green color of both the bag and the crystals.

## Poly-Feed® MAR

#### NPK fertilizers enhanced with seaweed extracts

Poly-Feed<sup>®</sup> NPK fertilizers provide crops with all the nutritional elements needed for healthy development. Enrichment with seaweed extracts stimulates plant growth and improves plant nutrition, resulting in better performance of the fertilizer – and the plant.

The seaweed extracts contain a wide range of nutrients, growth bio-stimulants and conditioners that act together to improve both plant development and soil properties.

A variety of Poly-Feed® formulae are now available, enriched with 0.5% seaweed extracts.







#### High K formula for foliar feeding of fruit-trees and field-crops

Haifa-Bonus<sup>™</sup> is an innovate foliar preparation, designed to allow for concentrated spray applications. Haifa-Bonus<sup>™</sup> is based on Multi-K<sup>®</sup> potassium nitrate. Phosphorus (P) enrichment enhances the nutritional value of the product, and reduces its pH for optimal absorption. Haifa-Bonus<sup>™</sup> contains special adjuvants for better adhesion to the leaf surface, improved absorption and prolonged action.

#### The benefits of Haifa-Bonus™

- Enables highly concentrated sprays, thus less applications are required
- Compatible with a large variety of pesticides, enabling tank mixing them with Haifa-Bonus<sup>™</sup>, thus saving on spray operations
- Consists of pure, fully soluble nutrients only
- Free of sodium and chloride



#### Multi-MAP™

#### Mono-ammonium phosphate (12-61-0)

Multi-MAP<sup>TM</sup> is a fully water-soluble mono-ammonium phosphate (12-61-0) fertilizer, a highly efficient source of phosphorus and nitrogen for plants. Multi-MAP<sup>TM</sup> is recommended for use at the beginning of the growth season, when phosphorus availability is crucial for the establishment of root system. Multi-MAP<sup>TM</sup> can be tank-mixed with other fertilizers\* to meet crop nutritional needs throughout the growth cycle.



#### Multi-MKP™

#### Mono-potassium phosphate (0-52-34)

Multi-MKP $^{\text{TM}}$  is a fully water-soluble mono-potassium phosphate (0-52-34) fertilizer a highly efficient source of phosphorus and potassium for plants. Due to its high concentration of plant available phosphorous and potassium, it is a widely used fertilizer, consisting of 100% plant nutrients.

Multi-MKP<sup>TM</sup> is recommended for use at the beginning of the growth season, when phosphorus availability is crucial for the establishment of root system. Multi-MKP<sup>TM</sup> can be tank-mixed with other fertilizers\* to meet crop nutritional needs throughout the growth cycle.







#### **Calcium Nitrate**

Multi-Cal<sup>®</sup> is a highly efficient source of available calcium and nitrogen for plants. Calcium is a "quality nutrient" that enhances yield quality and prolongs shelf life of the yields. As calcium is not mobile in the plant, it has to be supplied throughout the growth season to keep adequate levels in the plant tissues and to ensure proper development. The nitrate-nitrogen in Multi-Cal<sup>®</sup> is readily consumed by the plant and improves the efficiency of calcium uptake.

## Three grades of Multi-Cal® are available

- Greenhouse Grade (15.5-0-0+26.5 CaO) For Nutrigation™ of greenhouse crops. Suitable for preparation of fertilizer blends and liquid fertilizers.
- Nutrigation Grade (15.5-0-0+26.5 CaO) For Nutrigation™ of field-crops and fruittrees. Suitable for preparation of fertilizer blends and liquid fertilizers.
- Agri Grade (15.5-0-0+27CaO) Granular fertilizer for base- and side-dressing of field crops



## **Magnisal**®

### Magnesium nitrate (11-0-0+16 MgO)

Magnisal<sup>®</sup> is a fully water-soluble magnesium nitrate (11-0-0+16 MgO) fertilizer. Magnesium deficiency retards the development of plants, resulting in decrease of yields.

Magnisal provides plants with the magnesium together with nitrate-nitrogen, which is readily absorbed by the plant. The nitrate in Magnisal® facilitates and accelerates magnesium uptake by the plant. Magnisal® is the most recommended fertilizer to cure and prevent magnesium deficiencies. Magnisal® is supplied in the form of flakes for convenient handling and dissolution.



## Teaspoon-Feeding<sup>™</sup> by HAIFA



#### **Chelated micronutrients**

Multi-Micro<sup>®</sup> is a line of water-soluble chelated micronutrients for Nutrigation<sup>™</sup> and foliar application of all crops. The chelated form ensures stability and plant-availability of the micronutrients, even in alkaline soils. Multi-Micro products dissolve rapidly and completely in water, with no risk of clogging of spray nozzles or narrow water passages.

#### Available products:

Attanable productor		
Multi-Micro® Fe	Iron-EDTA 13%	
	Iron-EDDHA 6%	
Multi-Micro® Mn	Manganese-EDTA 13%	
Multi-Micro® Zn	Zinc-EDTA 14%	
Multi-Micro® Cu	Copper-EDTA 14%	
Multi-Micro® Comb	7.1% Fe, 3.48% Mn, 1.02% Zn, 0.76% Cu, All as EDTA chelates	
	0.485% Mo as ammonium molybdate	
Multi-Micro®	6.5% F3-DTPA, 3.48 Mn-EDTA, 1.02% Zn-EDTA, 0.76% Cu-EDTA	
Soilless combination	0.485% Mo as ammonium molybdate	

## VitaPhos-K®

#### Precipitation-proof phosphate for soilless Nutrigation™

VitaPhos-K® provides plant-available phosphate in the form of soluble polyphosphate, which prevents formation of insoluble precipitates.

In the root zone, the polyphosphate undergoes slow hydrolysis, providing plant-available phosphate over time. The composition of VitaPhos- $K^{\otimes}$  ensures that the hydrolysis occurs at the right time and the right location – by the surface of the root.

VitaPhos-K® helps keeping water passages clean of precipitates and free for water flow, as it dismantles precipitates by bonding cations, which are then released again for plant uptake.

### Multi-ProteK™

#### Systemic PK fertilizer

Multi-ProteK<sup>TM</sup> is an innovative systemic fertilizer, suitable for Nutrigation<sup>TM</sup> and for foliar application.

Multi-ProteK $^{\text{TM}}$  combines phosphate and phosphite to improve phosphorus uptake by the plant, thus eliminating the occurrence of P deficiencies. It enhances vegetative growth and root development, and increases fruit size and total yields. It also improves the resistance of the plant towards various diseases.

Multi-ProteK<sup>™</sup> is environmentally safe and practically non-toxic.

When applied by foliar spray, Muli-ProteK<sup>™</sup> leaves neither spots nor toxic residues.

#### Two analyses are available

- **Standard** 0-26-37+30% HPO<sub>3</sub><sup>2-</sup>
- **Total** 0-0-39+60% HPO₃<sup>2-</sup>





## Multi-Pepton™

#### Amino-acid nutritional supplement for Nutrigation™

Multi-Pepton™ is a natural bio-stimulant. It contains Amino acids, low molecular weight peptides and humic acids that act together to support the metabolism of the plant and catalyze growth processes, even under adverse environmental conditions.

All the components of Multi-Pepton™ are 100% natural, so they easily integrate with the plant's metabolism.

## Poly-Amin™

#### Growth promoting foliar amino-acid preparation

Poly-Amin<sup>™</sup> is a natural bio-stimulant, specially designed for foliar application. It contains amino acids and low molecular weight peptides that act synergistically to catalyze growth processes and to support the metabolism of the plant. Poly-Amin<sup>™</sup> helps the plant to overcome adverse environmental conditions.

Poly-Amin<sup>™</sup> is absorbed by the leaves quickly and efficiently without scorching. All the components of Poly-Amin<sup>™</sup> are 100% natural, so they easily integrate with the plant's metabolism.



#### **Controlled Release Fertilizers**

Multicote polymer-coated controlled release fertilizers release plant nutrients slowly and continuously throughout the growth cycle. A single application of Multicote<sup>®</sup> will take care of optimal plant nutrition over months. Multicote<sup>®</sup> is available at a wide range of formulae, and with release longevities of 4 to 16 months (at soil temperature of 21°C). Most formulae are enriched with micronutrients.

#### The advantages of Multicote

- Plant nutritional needs are met by single application per season
- Reliable release profile, which is unaffected by soil type, soil pH, moisture or microbial activity.
- Broad selection of products for an extensive variety of applications
- High concentration of nutrients
- Homogenously distributed in the soil or potting mix

### Multicote release longevity

Multicote release rate increases with temperature, and the longevity is decreased accordingly.

	15°C (60°F)	21°C (70°F)	30°C (86°F)
Multicote 4	6 months	4 months	2 months
Multicote 6	7-8 months	6 months	3-4 months
Multicote 8	9-10 months	8 months	5-6 months
Multicote 12	15-16 months	12 months	7-8 months
Multicote 16	20-22 months	16-18 months	9-10 months

**Recommended applications** 

Longevity	Recommended for
4 months	Bedding plants, pot plants and hanging baskets
6 months	Bedding plants, pot plants, garden trees and shrubs
8 months Container-grown nursery stock, garden trees and shrubs	
12 months Container-grown nursery stock	
16 months Container-grown nursery stock, specially recommended	
	in tropical and sub-tropical regions







### **Controlled Release Fertilizers for Agriculture & Horticulture**

Taking advantage of MulticoTech™ polymer coating technology, HAIFA has developed Multicote® AGRI - a family of controlled-release fertilizer products for agriculture and horticulture. Multicote® AGRI products contain polymer-coated sources of nitrogen, phosphorus and potassium, with release longevity of 2-8 months.

Multicote<sup>®</sup> AGRI products are recommended for cash crops in open field, protected crops and fruittrees. For arable crops, CoteN<sup>™</sup> polymer-coated urea, and CoteN<sup>™</sup> Mix polymer-coated urea with readily available nutrient, products are recommended.

#### **Recommended applications**

Multicote® AGRI products are highly recommended in the following cases:

- On light soils, where conventional fertilizers are easily leached
- In rainy areas, when rainfall accelerates nutrient leaching
- Wherever nitrogen application is limited e.g., by environmental regulations
- For crops with a shallow root system
- For crops with high nutritional requirements
- In cases where mid-season application is not feasible (e.g. when the crop covers the soil surface, in mulched crops and in muddy fields)



## **Multicote® Turf**

#### **Controlled Release Fertilizers for Turf**

Proper nutrition is an essential condition for healthy, vigorous, good-looking turf.

Multicote® TURF product line fully addresses all growth factors. It offers optimized fertilization programs for every combination of turf species, climate conditions and maintenance level.

Multicote® TURF year-round nutritional programs are composed of formulae with different N:K ratios, addressing the changing nutritional needs of the turf plant and supporting seasonal growth processes.

Product	N:K* ratio	Action		
Booster	2:1	Dormancy breaker; Initiates intensive leaf growth		
Feeder	1:1	Balanced fertilizer, regulates root and shoot growth. Helps		
		maintaining turf quality and strength during seasons of intensive		
		use.		
Keeper	1:2 or 1:3	High-potassium fertilizer supports last leaf growth and builds		
		carbohydrate storage.		
Multi-K <sup>®</sup> Turf	1:3	Quickly available potassium fertilizer; "Quick action for tough		
		periods".		

For close-cut turf, the Multicote<sup>®</sup> TURF **MINI range** of fine prilled products is recommended.







From	То	Multiply by	From	То	Multiply by
Р	$P_2O_5$	2.29	$P_2O_5$	Р	0.44
Р	PO <sub>4</sub>	3.06	PO <sub>4</sub>	Р	0.32
H <sub>3</sub> PO <sub>4</sub>	H <sub>2</sub> PO <sub>4</sub>	0.9898	H <sub>2</sub> PO <sub>4</sub>	H <sub>3</sub> PO <sub>4</sub>	1.38
K	K <sub>2</sub> O	1.20	K <sub>2</sub> O	K	0.83
Ca	CaO	1.40	CaO	Ca	0.71
Mg	MgO	1.66	MgO	Mg	0.60
S	SO <sub>3</sub>	2.50	SO <sub>3</sub>	S	0.40
S	SO <sub>4</sub>	3.00	SO <sub>4</sub>	S	0.33
N	NH <sub>4</sub>	1.28	NH <sub>4</sub>	N	0.82
N	$NO_3$	4.43	$NO_3$	N	0.22

From	То	Multiply by	From	То	Multiply by
Acre	Hectare	0.405	Hectare	Acre	2.471
Kilogram	Lbs	2.205	Lbs	Kilogram	0.453
Gram	Ounces	0.035	Ounces	Gram	28.35
Short Ton	MT	0.907	MT	Short Ton	1.1
Gallon (US)	Liters	3.785	Liters	Gallon (US)	0.26
Kg/Ha	Lbs/acre	0.892	Lbs/acre	Kg/Ha	1.12
MT/Ha	Lbs/acre	892	Lbs/acre	MT/Ha	0.001

1 meq	Correspondent	1 mmol	Correspondent	Weight of ion
	element (mg)		element (mg)	
NH <sub>4</sub> <sup>+</sup>	14 mg N	$\mathrm{NH_4}^+$	14 mg N	18 mg NH <sub>4</sub> +
NO <sub>3</sub>	14 mg N	NO <sub>3</sub> -	14 mg N	62 mg NO <sub>3</sub> -
H <sub>2</sub> PO <sub>4</sub>	31 mg P	H <sub>2</sub> PO <sub>4</sub> -	31 mg P	71 mg P <sub>2</sub> O <sub>5</sub>
HPO <sub>4</sub> <sup>2-</sup>	31 mg P	HPO <sub>4</sub> <sup>2-</sup>	31 mg P	35,5 mg P <sub>2</sub> O <sub>5</sub>
HPO <sub>4</sub> <sup>2-</sup>	15.5 mg P	K <sup>+</sup>	39 mg K	47 mg K <sub>2</sub> O
K <sup>+</sup>	39 mg K	Ca <sup>2+</sup>	40 mg Ca	28 mg CaO
Ca <sup>2+</sup>	20 mg Ca	Mg <sup>2+</sup>	24 mg Mg	20 mg MgO
Mg <sup>2+</sup>	12 mg Mg	SO <sub>4</sub> <sup>2-</sup>	32 mg S	48 mg SO <sub>4</sub>
SO <sub>4</sub> <sup>2-</sup>	16 mg S	Na <sup>+</sup>	23 mg Na	-
Na <sup>+</sup>	23 mg Na	Cl <sup>-</sup>	35.5 mg Cl	-

### **Trasplante**

Regar solamente con agua durante los primeros 10 días y posteriormente iniciar la fertilización de arranque durante las primeras tres semanas después del trasplante.

Cuadro 4. NUTRIGACIÓN® DE ARRANQUE CON Poly-feed Drip® 13-36-13+2MgO+M€					
DOSIS P <sub>2</sub> O <sub>5</sub> P <sub>2</sub> O <sub>5</sub> (kg/ha/semana) (kg/ha/semana) (kg/ha/semana)					
6	2.1	0.3			
12	4 .3	0.6			
18	6.5	0.9			
24	8.6	1.2			



## Programa foliar para Chile



	Do	osis	
Fertilizante	(%)	( kg/ha )	Etapa
Poly-feed <sup>®</sup> 12-43-12+M€	0.5-1.0	1-2	Trasplante
Poly-feed <sup>®</sup> 19-19-19+M€	1.0-2.0	3-4	
Magnisal <sup>®</sup>	0.5	1-2	Vegetativa
Multi-Micro <sup>®</sup> COMB	0.1	0.5	
Poly-feed <sup>®</sup> 10-10-43+M.€.	1.0-2.0	3-4	Fructificación







Se recomienda acondicionar el agua a pH 6.5 Intervalos de aplicaciones : 15 días







## Programas de Nutrigación® para Chile

### OPCIÓN 1 NUTRIGACIÓN® EN CAMPO ABIERTO CON MOLÉCULAS









		Dema	anda d	e Nutr	iente	s (Ko	g/ha )		Fe	ertilizan	tes Rec	omendad	os ( Kg/ha )
D D	Т		N	P <sub>2</sub> O <sub>5</sub>	K₂O	CaO	MgO	NA*	Multi MAP	Multi npK	Nitrato Calcio	Magnisal	Multi Micro COMB
Trasplan	ite						-						
		Día											
1 -	10	Etapa	0	0	0	0	0	0	0	0	0	0	0
Estabiliz	ación						100						
		Día	1.0	1.5	0.7	0.5	0.2		2.4	1.7	1.9	1.5	0.10
11 -	30	Etapa	19	30	15	10	5	0	48	34	38	30	2
Botoneo	-florac	ción											
		Día	2.0	2.0	3.0	0.5	0.2	0.8	3.0	6.8	1.9	1.5	0.10
31 -	50	Etapa	39	40	60	10	5	16	61	136	38	30	2
Cuaje 1e	r Frut	0											
.,		Día	3.2	1.0	5.0	1.0	0.5	2.0	1.3	11.4	3.8	3.2	
51 -	75	Etapa	80	25	125	25	13	50	31	285	95	80	0
Fructific	ación-	Cosecha					103						
		Día	2.5	1.0	4.0	1.0	0.5	0.6	1.4	9.1	3.8	3.2	
76 -	100	Etapa	62	25	100	25	13	15	34	228	95	80	0
TOTA	L		200	120	300	70	35	81	174	683	266	220	4
Nu trigación: NA* Nitrato de Amonio / Fosfonitrato de Amonio													

pH: 5.5-6.5

CE: 1.0-2.0 dS/m

No mezclar Nitrato de Calcio con P ni S

## OPCIÓN 2 NUTRIGACIÓN® EN CAMPO ABIERTO CON Poly-feed Drip®





		Dema	ında de	e Nutr	ientes	s (Kg	/ha)		Fertil	izantes	Recome	endado	s ( Kg/ha )
D D	Т		N	P <sub>2</sub> O <sub>5</sub>	K₂O	CaO	MgO	13-36-13 +2MgO	18-18-18 +2MgO	14-7-28 +1MgO	12-5-40 +1MgO	Nitrato Calcio	Multi Micro COMB
Trasplan	te												
		Día											
1 -	10	Etapa	0	0	0	0	0	0	0	0	0	0	0
Estabiliz	ación												
		Día	0.8	1.5	0.5	0.5	0.1	4.2				1.9	0.10
11 -	30	Etapa	17	30	11	10	2	84	0	0	0	38	2
Botoneo	-florac	ión					7.						
		Día	2.0	2.0	3.0	0.5	0.2	3.7		9.0		1.9	0.10
31 -	50	Etapa	41	39	60	10	3	74	0	180	0	38	2
Cuaje 1e	r Frute	0					27						
		Día	2.4	1.0	5.0	1.0	0.2		2.5		11.4	3.8	
51 -	75	Etapa	60	26	125	25	4	0	63	0	285	95	0
Fructific	ación-	Cosecha											
		Día	2.2	1.0	4.1	1.0	0.2		3.0		9.0	3.8	
76 -	100	Etapa	55	25	104	25	4	0	75	0	225	95	0
TOTA	L		173	120	300	70	13	158	138	180	510	266	4

Nutrigación:

pH: 5.5-6.5

CE: 1.0-2.0 dS/m

No mezclar Nitrato de Calcio con P ni S

\*\*NOTA: Alternativamente recomendamos la aplicación de Poly-feed Drip® 13-36-13 en el transplante (ver Cuadro 4) En caso de requerir mayor aporte de Magnesio agregar Magnisol 11-0-0+16MgO

<sup>\*\*</sup>NOTA: Alternativamente recomendamos la aplicación de Poly-feed Drip® 13-36-13 en el transplante (ver Cuadro 4)

## Programas de Nutrigación® para Chile









## Invernaderos, cultivos en suelo

			Demai	nda d	e Nutrie	ntes	(Kg/h	a )		Fert	ilizante	s Reco	mendado	s (Kg/ha)
D D	Т		N	P <sub>2</sub> O <sub>5</sub>	K₂O	CaO	MgO	s	NA*	Multi	Multi npK	Nitrato Calcio	Magnisal	Multi Micro COMB
Establed	cimiento-	Floración						100						
		Día	1.0	1.5	1.1	0.5	0.2	$\neg$ $\Gamma$		2.4	2.4	1.7	1.4	
11 -	30	Etapa	20	30	21	9	4		0	48	48	34	28	0
Desarro	llo de fru	to												
		Día	2.0	1.0	3.0	1.0	0.5	$\neg$ $\Gamma$	0.1	1.4	6.8	3.8	3.1	0.10
31 -	60	Etapa	60	30	90	30	15		3	42	204	114	93	3
Madurac	ción de F	ruto-Cose	cha											
		Día	3.5	1.0	5.0	1.0	0.5	ΠГ	3.1	1.3	11.4	3.8	3.1	0.10
61 -	120	Etapa	210	60	300	60	30		183	77	681	228	186	6
Cosecha	a	M2												
		Día	3.5	1.0	5.0	2.0	1.0	ΠГ		1.3	11.4	7.6	6.3	0.10
121 -	180	Etapa	209	60	300	120	60		0	76	681	453	378	6
Cosecha	а							10.0						
		Día	3.5	1.0	5.0	2.0	1.0	$\neg$		1.3	11.4	7.6	6.3	0.00
181 -	240 **	Etapa	209	60	300	120	60	_  _	0	76	681	453	378	0
TOTA	\L		710	240	1,010	340	170		186	319	2,295	1,282	1,063	15
Nutrigació									A* Nitrata d	o Amonio /	Ecefonitrato	do Amonio		

Nutrigación:

pH: 5.5-6.5

CE: 1.0-2.0 dS/m

No mezclar Nitrato de Calcio con P ni S

NA\* Nitrato de Amonio / Fosfonitrato de Amonio

## Invernaderos, cultivos sin suelo: Plantación de Verano

Demai	nda d	e Nutrie	entes ei	n ppm	(g/m3)		Ferti	lizantes l	Recomenda	ados (g/m3)
Etapa de d	desarr	ollo				Multi	Multi	Nitrato		Multi
	N	P <sub>2</sub> O <sub>5</sub>	K₂O	CaO	MgO	MKP	npK	Calcio	Magnisal	Micro COMB
Establecir	niento	-Floraci	ón			0.0 072				
	98	50	130	70	40	87	229	263	247	1.0
Crecimien	to del	fruto								
	143	80	220	100	50	139	393	376	310	1.5
Maduració	on del	fruto-Co	osecha			87 62				
	153	90	220	120	50	158	377	451	310	1.5
Cosecha										
	141	90	220	100	50	159	377	376	310	1.5
Cosecha						100				
	170	100	260	120	60	175	455	451	372	1.5

Notas para Nutrigación® en Invernadero sin suelo:

- Ajustar el pH 5.5 − 6.5
- CE 1.0 − 2.0 dS/m
- Calcio con P ni S
- · Se recomienda mayor proporción de Nitrógeno

## Invernaderos, cultivos sin suelo: Plantación de Otoño

equivale a ppm (partes por millón)

Demanda d	e Nutrie	entes e	n ppm	(g/m3)		Ferti	lizantes l	Recomenda	ados (g/m3
Etapa de desarr N	ollo P₂O₅	K₂O	CaO	MgO	Multi MKP	Multi	Nitrato Calcio	Magnisal	Multi Micro COMB
Establecimiento	-Floraci	ión							
98	50	130	70	40	87	228	263	247	1.0
Crecimiento del	fruto								
144	80	220	100	50	138	394	376	310	1.5
Maduración del	fruto-Co	osecha							
172	90	270	120	55	155	493	451	341	1.5
Cosecha									
163	90	240	120	55	156	424	451	341	1.5
Cosecha					V.				
133	80	210	100	40	140	368	376	247	1.5



<sup>\*\*</sup> Ciclo de cultivo variable según variedad y zona geográfica

# Altos rendimientos y mejor calidad de Chile

En México, el chile no sólo es la hortaliza de mayor tradición, es también un cultivo de alto valor económico que se cultiva ampliamente en diversas regiones del País. Existe gran diversidad, entre los que destaca el ancho, serrano, jalapeño y pimiento. Actualmente las variedades de alto rendimiento exigen una nutrición balanceada en cada etapa de desarrollo. La línea de Haifa comprende fertilizantes sólidos solubles de elevada pureza, recomendables para aplicaciones foliares y en los programas de Nutrigación.

Las dosis de fertilización depende del análisis del suelo, la meta de rendimiento y densidad de plantación.

## Cuadro 1. EXTRACCIÓN DE NUTRIENTES POR TONELADA COSECHADA DE CHILE

NUTRIENT	NUTRIENTE						
NITRÓGENO	N	3.5					
FOSFORO	P <sub>2</sub> O <sub>5</sub>	0.3					
POTASIO	K₂O	5.0					
CALCIO	CaO	1.4					
MAGNESIO	MgO	1.7					
AZUFRE	SO₄	1.8					

## Cuadro 2. EXTRACCIÓN DE MICRONUTRIENTES POR TONELADA COSECHADA DE CHILE

No. of the last of		
NUTRIEN <sup>*</sup>	g/ T.M.	
FIERRO	Fe	109.2
MANGANESO	Mn	65.5
ZINC	Zn	44.0
COBRE	Cu	43.7
BORO	В	21.8
MOLIBDENO	Мо	0.4

### Fertilización de fondo

multi-Ter® Mezcla física mejorada con multi-npK Prill®.

Se recomienda para suelos medios y arcillosos. El balance de las fórmulas depende del nivel de fósforo en el suelo.

Y la dosis de aplicación va de 300 a 400 kg/ha. (Cuadro 3)



FÓSFORO EN EL SUELO	BALANCE N-P-K	FÓRMULA multi-Ter <sup>®</sup>
BAJO	1-3-1	10-30-10
MEDIO	1-2-1	12-24-12
ALTO	1-1-1	15-15-15

